

adhdsurfboards.com

ADHDSURFBOARDS



Nestled in the heart of Karmøy, Norway, our story began in 2013. As I opened the doors of our shaping bay, waves of nostalgia and hope washed over me. It was more than just a business; it was a dream fueled by passion and dedication.

The journey hasn't been easy. We explored coasts and communities, searching for the finest materials and forming partnerships that aligned with our values. Our goal was simple, yet profound: to create Custom Surfboards with an artisan's touch. Each curve and angle is carefully shaped, not just for navigation but to embody the spirit of the Norwegian waters.

For us, Adhdsurfboards is more than a name; it's a testament to our dedication. We are not just a brand, we are a legacy. As the only company in Norway that produces custom surfboards 100% made in this land of fjords and legends, our designs are specially crafted for the Scandinavian waters – meeting a unique challenge that has become our main focus.

As time has passed, the demand for our exclusive boards has increased significantly. It's a rewarding reflection of our commitment and hard work. But what truly distinguishes Adhdsurfboards is our soul-infused craftsmanship.

Every board is a piece of the North, crafted to make every ri coastline and in the land of the Vikings, continuing our lega

C

e true to the Norwegian y with every board.

Join us as we forge ahead, crafting legends one board at a time. Welcome to the Adhdsurfboards saga.

lan Helge Dale

# ADHDSURFBOARDS Catalog 2023

Range overview.....

## Twin's & Hybrid

Porkstar	
	akPage 9
	Page 13
	ake Page 17
Retro	Page 22
Hipster	Page 26

## Mid length

Hang11	Page 31
SofaCanFast	Page 34

## Longboard

	Paddilac	Page 37
3	LoveBurger	Page 41



## <u>Shortboard</u>

Мојо	Page 45
Нірро	Page 49
StationWagon	Page 53
Smiley	Page 56
Geespot	Page 59
Mane-iac	Page 59
Satanic Panic (Step-Up)	Page 65

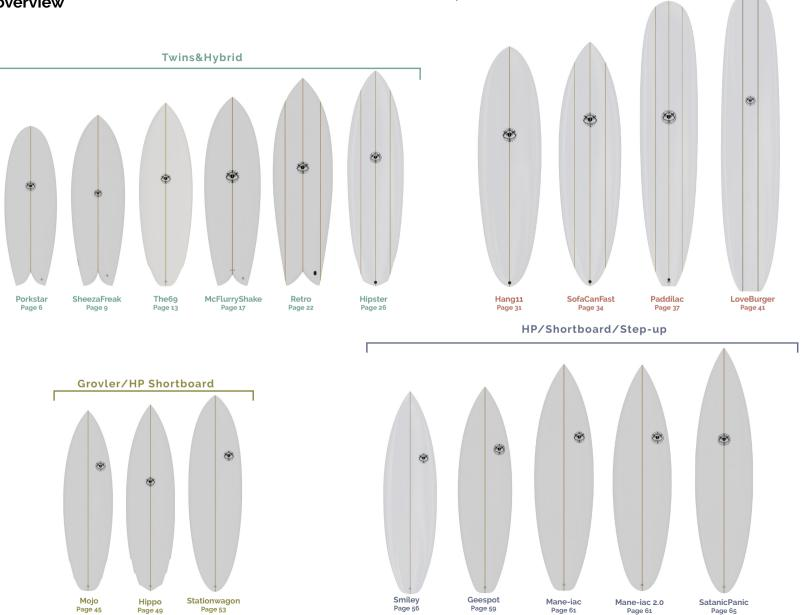
## Technology

Materials	Page 67
-----------	---------

Contact Info	Page 68	
Photos	Page 69	

### ADHDSURFBOARDS Range overview

#### Mid&Longboard



4





### Porkstar

Designed with plenty of planing area, paddle power, and foiled rails for maximum drive and bight, the Porkstar is the nr.1 surfskate in our quiver. Despite the wide piggy look outline, this board stands out from the rest of our quiver due to its old school belly bottom - that runs all the way down to just above center of the board- and transitions smoothly over to a double concave throw-out the tail,

this makes the board loose on your front foot and generates speed and control from you're backfoot.

Make any surf feel like a playground when ordering the Porkstar about 7-10 inch shorter and 1/8 thicker than your usual board.

#### Features

Belly nose

Double Concave



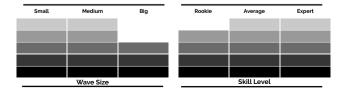


Swallow

## Porkstar

#### Dimentions

availeble from 4`11"-5`10" Length Width Thickness Volume 20 3/8 2 7/16 27 4'11 1/4 51/4 20 1/2 2 7/16 28.2 5'1 1/4 20 11/16 21/2 29 5'2 1/4 20 7/8 29/16 31 5'31/4 21 29/16 31.8 5'4 1/4 21 3/16 25/8 33.3 5'5 1/4 21 3/8 2 11/16 34.9 5'6 1/4 21 1/2 2 11/16 35.6 5'7 1/4 21 11/16 23/4 37.3 5'8 1/4 217/8 2 13/16 39 5'91/4 22 2 13/16 39.8











## SheezaFreak

There is no doubt that the 'Sheeza Freak' makes a great choice when it comes to twin-fin fish for everyday use.

Due to its outline and flat deck, we considered it to be one of the purest forms of the classic fish in our quiver.

Despite its old-school twin heritage, the board has been refined to offer a more engaging and interactive experience.

The board has a spiral-shaped V under the back foot and a more pronounced vee off the tail, which add to its maneuverability.

As a result of the board's low entry rocker and volume distribution, it's easy to paddle and gets up to speed very quickly once up on your feet. According to where you are surfing, you can either ride it with keel fins or with upright twin templates.

In terms of volume, we recommend going 3-4 liters bigger than your performance shortboard.

#### Features

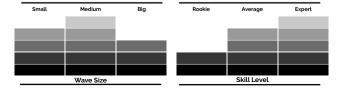
- Flat Deck
- Low Rocker
- Single Concave
- Spiral V
- Slight V- Tail
- Twin

#### Dimentions

availeble from 4`10"-6`0" Length Width Thickness Volume 4 10 " 19 1/2" 26.2 2 3/16" 5'0" 19 3/4" 2 1/4" 26.5 20" 5'2" 2 3/8" 29 5'4" 20 1/4" 2 5/16" 31 5'6" 20 1/2" 2 1/2" 33.5 5'8" 20 3/4" 2 2/2" 37 21" 5'10" 2 5/8" 39 6'0" 21 1/2" 2 3/4" 40.5

Swallow

SHEEZA FREAK



9









## The69

We're updating an ageless classic outline for the modern age. As a result of the low entry rocker, and the foam distribution pushed to the sides, this board generates speed effortlessly while allowing the rider good control and drive on demand.

Compared to the Sheeza Freak in the same series- the volume distribution for these models is fairly stretched out, whilst not having too much volume on the tail area, which makes for quick maneuvers in critical sections of the wave. In other words, we only put volume were its necessary for making this board Magic!

We recommend you ride this board a couple of inches longer than your fish, and 1-3 liters more volume than your performance shortboard.

Swallow Squash

#### Features


- Flat Deck
- Low Rocker
- Single Concave
- Spiral V
- V- Tail Kick
- Hipp tail
- Twin

#### Dimentions

availeble from 6`6"-7`4"

THe⊛69

Length	Width	Thickness	Volume
5´2"	19"	2 1/8"	24
5'3"	19 1/8"	2 3/16"	25.5
5'4"	19 1/4"	2 1/4"	27
5'5"	19 3⁄8"	2 5/16"	28
5'6"	20"	2 1/2"	29
5'7"	19 5/8"	2 3/8"	30
5'8"	19 3⁄4"	2 3/8"	31
5'9"	19 7/8"	2 3/8"	32
5'10"	20"	2 1/2"	33
5'11"	20 1/4"	2 1/2"	34
6'0"	20 1/2"	2 1/2"	36
6'2"	21"	2 5/8"	40
6'4"	21 1/2"	2 1/2"	34
6'0"	20 1/2"	2 3/4"	44
















## **McFlurryShake**

Introducing modern design details to a traditional fish template- enhances its ability to handle more critical maneuvers.

The board's flatter rocker makes it easy to paddle and provides plenty of speed down the line, which is amplified by its channel, twin fins setup and swallow tail features.

As the board's bottom counter begins with a flat entry and high pinched rails for increased speed and liveliness, it quickly transitions into a double concave that changes into a V in front of the fins, followed by a separate channel throughout the fins for maximum speed generation once up on your feet.

We recommend ordering the McFlurryShake about 4 inch shorter and 1-2 L more than your normal shortboard.

#### Features

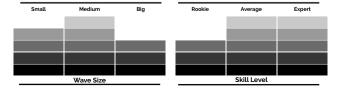
- Dome Deck
- Double Concave
- V- from center
- Channel
- Twin

#### Swallow

McFlurry Shake

#### Dimentions

availeble from 5`2"-6`4" Length Width Thickness Volume 5'2" 19 1/2" 26.18 2 7/16" 5'4" 19 3/4" 2 1/2" 28.12 5'6" 20" 2 9/16" 30.16 5'8" 20 1/4" 2 5/8" 32.36 5'10" 20 1/2" 2 11/16" 34.48 6'0" 20 3/4" 2 3/4" 36.81 6'1" 20 7/8" 2 13/16" 38.02 6'2" 20 15/16" 2 13/16" 39.22




17













### **Retro**

Perfect for anyone who loves that classic, retro vibe.

Get transported back to the golden era of surfing when twin fins dominated the scene and riders were all chasing after the ultimate wave.

Inspired by Steve Lis' iconic fish, it pays tribute to some of the most groundbreaking surfboard designs out there. Not only is this board a stunning tribute to the retro era of surfing, but it's also ideal for anyone looking to experience the soulful, laid-back side of the sport. Its twin fins and classic design will transport you back to the days of carefree surfing when riders effortlessly glided across the waves with style and grace.

#### Features

- **Double Concave** .
- -V .

.

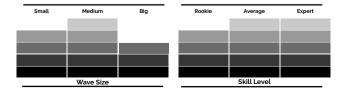




Twin Multiple stringer option .

#### Dimentions

Dimentions available from 5`4"-6`4"			
Length	Width	Thickness	Volume
5´4"	20 1/4"	2 1/4"	27.14
5'6"	20 3/8"	2 7/16"	30.4
5' 8"	20 1/2"	2 1/2"	32.3
5'10"	20 3/4"	2 9/16"	34.5
6'0"	21"	2 5/8"	36.8
6'2 1/2"	21 5/8"	2 9/16"	38.3
6'3 1/2"	21 5/8"	2 9/16"	39.9
6'4 1/2"	21 15/16"	2 5/8"	41.5













## Hipster

The Hybris Machine: a result of extensive Scandinavian travels, riding the best waves from Lofoten to the southern breaks. Elevate your performance with this must-have board. Its design features a maneuverable Panel V and double channel tail for stability. Effortless glide, exceptional control, and sharp turns in any condition. Tackle any wave with the versatile Hybris Machine.

Categorized as a hybrid, there's no one-size-fits-all answer to how to ride this board, weither as a short retro twin or a mid. You can choose to ride it shorter for maximum maneuverability or longer to increase drive. With this board, anything goes!

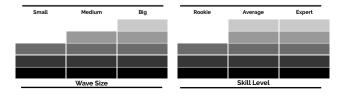
#### Features

- Panel- V
- Channels
- Hip
- Twin/Single
- Multiple stringer option

#### Dimentions

#### availeble from 5`8"-6`6"

Length	Width	Thickness	Volume
5'8"	19 3/8"	2 3/8"	29.04
5'10"	19 3/8"	2 7/16"	30.7
6'0"	19 1/2"	2 1/2"	32.46
6'2"	19 1/2"	2 9/16"	34.3
6'4"	19 5/8"	2 5/8"	36.4
6'5"	19 5/8"	2 11/16"	37.7
6'6"	19 5/8"	2 3/4"	39.11





Dimond











### Hang11

A great all-rounder that will maximize your surfing in most wave conditions with its lively feel for a board of its size. Due to its wide outline and mid-length design, this board is suitable for any surfer, no matter how experienced you are or where you are on your surfing journey. It feels more like a shortboard with a bit more determination, providing excellent hold and responsive approach, regardless of wave size, the board's wide nose and flat rocker make paddling into a wave a breeze.

The boards old-school beak-nose feature acts like a counterweight- shifting the balance forward especially when turning. It really exhales when the waves get bigger, especially on a point or reef- in addition to clean or choppy beach breaks.

Sizing up this board wither you want a short fat version or a longer thinner version, you can't go wrong either way.

Round

#### Features

- . V-nose
- Single Concave .
- Spiral-V . V-Kick

.

•

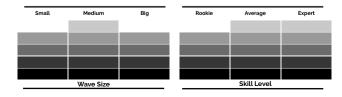


# Hang11


Twin/Single Multiple stringer option •

#### Dimentions

Dimentions available from 6`4"-7`10			aileble from 6`4"-7`10"
Length	Width	Thickness	Volume
6'4"	21"	2 9/16"	36.5
6'7"	21 1/2"	2 9/16"	37
6'8"	20 3/4"	2 5/8"	39
6'10"	21 7/8"	2 11/16"	41
7'0"	21 1/8"	2 3/4"	43.5
7'2"	21 1/4"	2 3/4"	45
7'6"	21 3/4"	2 7/8"	50
7'10"	22"	3"	55









## **SofaCanFast**

Speed is the key to this boards efficiency. With this mid length, you'll have more buoyancy, speed down the line, and less resistance to waves compared to a shortboard. When on points or on the open beaches for those punchy hollow days, it glides and maintains speed effortlessly. The 'faces' of the channels provide additional surfaces to push against, and by eliminating the bottom curve, they create a straight-line drive. In addition to regaining thrust and directional force, the channels create a kick in the tail rocker, which, combined with the bite- allows the board to stay deep in the wave face while making radical turns in critical sections on the wave. Simply put, the channels are the ones that really set the thrust in motion. Channels on a board are really susceptible to chop on the water, so you would want to take this board out on big glassy hollow days to make it shine.

**Round Pin** 

#### Features

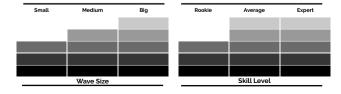
- Single Concave
- Channels
- V-Kick
- Twin/Single
- Multiple stringer option

nafa can fant-

#### Dimentions

availeble from 6`6"-7`4"

Length	Width	Thickness	Volume
6'6"	20 5/8"	2 1/2"	38
6'7"	20 3/4"	2 9/16"	39
6'8"	20 7/8"	2 9/16"	40.6
6'9"	21"	2 9/16"	40
6'10"	21 1/8"	2 9/16"	41.5
6'11"	21 5/16"	2 5/8"	43
2,0.	21 7/16"	2 5/8"	44
7'1"	21 9/16"	2 5/8"	45
7'2"	21 11/16"	2 5/8"	46.5
7'3"	21 13/16"	2 11/16"	48









## **Paddliac**

With the full nose and width throughout most of the board lend this board the perfect platform for any `cross steps` or `hang tens` you want to throw down. Whether perched on the nose or flying round sections in the middle of the wave, you will find yourself being able to generate heaps amounts of speed.

It features a tear shaped concave on the nose, which helps add lift when riding nose-to-tail. This is blended smoothly out to a flat midsection and into a rolled belly that empties into a vee out the tail.

The tail rocker on this board works in harmony with the pivotal turn design to produce smooth pivotal turns and cutbacks which corresponds with the long nose shape to keep the board balanced and steady. The Padillac is an all-around performer with 50/50 rails and foil for the nose and tail, which adds a touch of slickness to the Padillac's overall performance.

#### Features

.

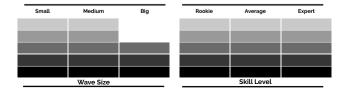
#### Squash Round

(Padillac

- . Spoon Nose
  - Panel-V
- Slight Tail- Kick .
- 50/50 rail .
- Multiple stringer option •

### Dimentions

Dimentions available from 9`0"-9`9"				
Length	Width	Thickness	Volume	
9'0"	22 1/8"	2 7/8"	63.86	
9'1"	22 5/16"	2 15/16"	65.65	
9'2"	22 9/16"	2 15/16"	67.47	
9'3"	22 3/4"	3"	69.33	
9'4"	22 15/16"	3"	71.22	
9'5"	23 3/16"	3 1/16"	73.14	
9'6"	23 3/8"	3 1/16"	75.10	
9'7"	23 9/16"	3 1/16"	77.12	
9'8"	23 3/4"	3 1/8"	79.15	
9'9"	24"	31/8"	81.22	











## LoveBurger

The LoveBurger is not just an evolution in modern longboarding; it's a transformation where, metaphorically speaking, we turned a knife into a sword. Crafted in vibrant collaboration with our team rider Love Bergren, this journey has been one of excitement and innovation, making a board that truly stands in its own league. We consider it the pinnacle of nose riding excellence, a testament to our team's dedication and inventive approach. With its latest enhancements, including a sharper tail lift for improved maneuverability, refined edges for a more intimate connection with the wave, and a precision-engineered tail edge for unmatched control, the LoveBurger redefines what's possible. This model is a beacon of advanced nose riding performance, embodying our collective passion and invovation.

#### Features

•

ø

#### Squash Moon

Spoon Nose
 Panel-V



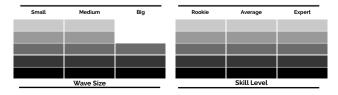
- 50/50 rail
- Multiple stringer option

Slight Tail- Kick

### Dimentions

availeble from 9`3"-10"

Width		Volume
wiath	THICKNESS	volume
23 1/4"	2 15/16	73
23 1/2"	3 1/16	77.2
23 3/4"	31/8	81.8
23 1/4"	3 1/16	85.4
1		
1		
	23 1/2" 23 3/4"	Width         Thickness           23 1/4"         2 15/16           23 1/2"         3 1/16           23 3/4"         3 1/8











20

## Mojo

Be one step ahead with this board! Its shorter and wider outline is designed to fit seamlessly into the contours of smaller wave faces, providing a more progressive and thrilling surfing experience.

The double wing tail design enhances control and maneuverability, allowing for improved pivot ability by breaking the rail line. The low entry rocker ensures quick acceleration, while the single concave to double concave shape, with a slight "vee" off the tail, delivers drive and response.

The fuller nose and added foam throughout provide extra paddle power, and the medium/low rail thickness enhances sensitivity and reaction time.

This board is perfect for everyday surfing and as a groveller in small to medium-sized waves, guaranteeing plenty of waves and top-to-bottom surfing.

You can choose from either the Standard or Groveller dimensions, and for the Standard board, it's recommended to ride a couple of inches shorter than your height, and for the Groveller, about 4 inches shorter

#### Features

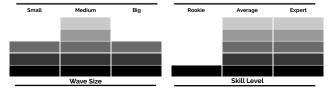
#### 5

- Squash Swallow
- Single ConcaveDouble Concave
- Double Hip
- V-Kick
- Thruster

### Dimentions

availeble from 5`8"-6`4"

Length	Width	Thickness	Volume
5'8"	19 1/2"	2 7/16"	28.2
5'10"	19 3/4"	2 1/2"	30.2
6'0"	20"	2 9/16"	32.2
6'1"	20 1/8"	2 5/8"	33.7
6'2"	20 1/4"	2 5/8"	34.4
6'3"	20 1/2"	2 5/8"	35.3
6'4"	20 1/2"	2 11/16"	36.6











# Hippo

Its Arrowhead Tail ensures a fluid connection with the water, allowing for precision carving and a flair in your turns. The pronounced hips offer a unique pivot for snappy maneuvers, complemented by an increased rocker for mastering steeper waves.

The Hippo stands out with its double channel design, adding a layer of control and drive, especially in critical sections of the wave. This feature, combined with its greater volume displacement and subtly pronounced outline compared to the Mojo, optimizes buoyancy and balance.

It's a board that embodies agility and power, ideal for surfers who thrive in varied conditions and seek a blend of compact power and responsive grace. Whether you're navigating tight pockets or accelerating down the line, the Hippo is designed to maximize your potential and enhance your connection with the wave.

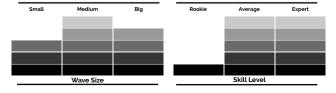
### Features

#### Arrow Head

- Single Concave
- Channels
- Double Hip
   V-Kick

#### Dimentions

availeble from 5`8"-6`4" Length Width Thickness Volume 5'7" 19" 2 1/4" 26 5'8" 19 1/4" 2 5/16" 27.5 5'9" 19 1/2" 2 5/16" 28.3 5'9" 19 1/2" 2 3/8" 28.9 6'0" 20" 2 1/2" 32.4 6'1" 20 1/4" 2 9/16" 34.1 6'2" 20 1/2" 2 5/8" 35.9











20

## **Station Wagon**

This board is the perfect balance of paddle power and performance, making it ideal for those transitioning to a shortboard or just looking for an easy and stable surfing experience. Its forgiving shape boasts a large sweet spot that will accommodate surfers of all skill levels. The unique outline allows for effortless navigation in tight sections of the waveface, while the single concave provides a quick and responsive drive off the front foot. The split double concave and spiral vee in front of the fins and tail offer a burst of speed and effortless maneuverability. You'll feel a sense of freedom and control on the tail, without being penalized for minor mistakes.

You can easily customize your ride to your preferences by adjusting the length, width, and thickness, and take advantage of the 5-fin option for added versatility in all types of conditions. With this forgiving board, you'll have the freedom to explore and enjoy your surfing without any limitations.

Round

#### Features

### Single Concave

- Double Concave
- V-Kick

•

Thruster/Quad

### Dimentions

Length

5'8"

5'10"

6'0"

 Width
 Thickness
 Volume

 19 1/4"
 2 3/8"
 27.1

 19 1/2"
 2 7/16"
 29.0

 19 3/4"
 2 1/2"
 31.0

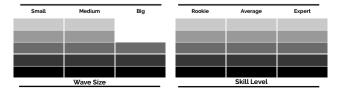
 20"
 2 9/16"
 33.1


 20 1/8"
 2 5/8"
 34.6

 20 1/4"
 2 5/8"
 35.3

availeble from 5`8"-6`4"

6'2"	20"	2 9⁄16"	33.1
6'3"	20 1/8"	2 5/8"	34.6
6'4"	20 1/4"	2 5/8"	35.3









# **Smiley**

The Smily is a cutting-edge performance shortboard, crafted to empower surfers with the freedom to seamlessly navigate the waves as dictated by their creativity. Featuring a low entry rocker and optimally placed volume at the front, it boasts superior paddling ability, quick acceleration, and exceptional tube performance. The board's refined rails and thinned-out tail ensure responsiveness and forgiveness, allowing for tight, confident turns and reliable grip on the wave. The design incorporates a single concave under the front foot, transitioning to a double concave between the fins and finishing with a flat tail, offering the perfect mix of speed and control for any maneuver.

#### Features

Ö

#### Swallow Squash

Single to double
 Concave

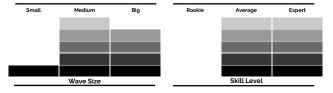


Thruster/Quad

### Dimentions

availeble from 5`8"-6`4"

Length	Width	Thickness	Volume
5'8"	18 1/4"	2 3/16"	23.6
5'10"	18 5/8"	2 5/16"	26.2
6'0"	19 1⁄8"	2 7/16"	29.2
6'2"	19 1/2"	2 9/16"	32.1
6'3"	19 7/8"	2 9/16"	33.2
6'4"	19 7/8"	2 5/8"	34.5
6'4"	20"	2 11/16"	35.5









# Geespot

The goal in designing the Geespot was to create a high performance shortboard that offers a fun experience in almost any oceanic conditions. By combining a wider outline and a moderate rocker, along with a delicate single concave and a more relaxed rocker, resulting in a generous zone of optimal performance.

The Geespot is a versatile, dependable, and imaginative design that lets you surf a high preformance shortboard in a wide range of conditions and wave types. Additionally, this board is a great choice for surfers who are looking for a shortboard that can handle different types of waves, from small and weak to bigger and more challenging. The slight increase in outline length and the forgiving rocker profile help to create stability and a smooth ride, even in choppy conditions. The subtle single concave enhances speed, flow, and maneuverability, making it possible to perform various tricks and turns with ease.

Overall, the QGeespot is designed to provide a fun and satisfying experience for shortboard surfers of all levels and is a versatile option for those looking to surf a high performance shortboard in a variety of conditions.

#### Features

.

20

Round


**Single Concave** Thruster/Quad



Squash

### **Dimentions**

availeble from 5`8"-6`4" Length Width Thickness Volume 5'8" 18 1/4" 2 3/16" 23.6 5'10" 18 5/8" 2 5/16" 26.2 6'0" 19 1/8" 2 7/16" 29.2 6'2" 19 1/2" 29/16" 32.1 6'3" 197/8" 2 9/16" 33.2 6'4" 197/8" 2 5/8" 34.5 6'4" 2 11/16" 20" 35.5



59





### Dimentions Man-iac 2.0 (Round)

Length	Width	Thickness	Volume
5'8"	18 1/4"	2 3/16"	23
5'10"	18 5/8"	2 5/16"	25.8
6'0"	19 1⁄8"	2 7/16"	28.9
6'2"	19 1/2"	2 9/16"	32
6'4"	19 3/4"	2 5/8"	34
6'5"	20 1/8"	2 11/16"	37

## Mane-iac

For surfers seeking to tackle slightly larger and more challenging waves, the Mane-iac is a reliable choice. Its balanced design and high-performance offer stability and confidence, especially when compared to a wobbly regular shortboard.

The interplay between the rocker, rails, concave, and outline creates a level of responsiveness and drive that will enable you to navigate even the toughest waves with ease. Whether you're looking to up your surf game or just need a board to keep you stable in bigger surf, this bad boy has got you covered.

We designed the Mane-iac available in two distinct models, sharing the same outline and rail design but differing in volume distribution and tail shape.

The Squash Tail model has slightly more volume (0.8L) in the front, which results in a lower rocker and increased drive. Meanwhile, the Performer Round Tail has a more evenly balanced volume distribution for optimal performance.

To fully enjoy the Mane-iac's capabilities, we suggest riding it 2 inches longer and with 2L more volume than your typical shortboard.


۲

### Features

- Single Concave
- V-Kick
- Thruster

.

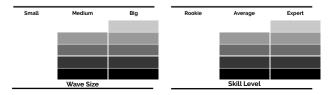
availeble from 5`8"-6`4"



Dimentions Man-iac (Squash)

availeble	from	5`8"-6`5"	

		_	••••••
Length	Width	Thickness	Volume
5'8"	18 1/4"	2 3/16"	24
5'10"	18 5/8"	2 5/16"	26.7
6'0"	19 1⁄8"	2 7/16"	29.8
6'2"	19 1/2"	2 9/16"	32.8
6'4"	19 3⁄4"	2 5/8"	35
6'5"	20 1/8"	2 11/16"	36



61









## **Satanic Panic**

Get ready to unleash your inner demon and take your skills to the next level!

This advanced-level step-up is perfect for experienced surfers looking for a versatile and high-performance option that provides the same thrill as a top-notch shortboard when your local break turns into a world-class.

With its subtle single concave to double concave in the fins, fuller rails, and increased tail and nose rocker, the Satanic Panic delivers unbeatable maneuverability that will have you tearing up even the steepest waves with ease.

For optimal performance, ride this board 2" to 6" longer than your standard all-round performance board, with the same width and thickness.

Pin

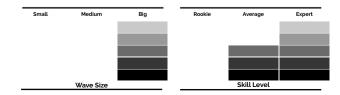
### Features

#### **Round Pin**

- **Single Concave** •
- Double Concave .
- . V-Kick
- Thruster/Quad

### Dimentions

Dimentions		avai	leble from 6`0"-6`10"
Length	Width	Thickness	Volume
6'0"	18 1/4"	2 1/4"	25.7
6'2"	18 3⁄8"	2 5/16"	27.3
6'4"	18 1/2"	2 3/8"	28.9
6'6"	18 3/4"	2 7/16"	30.8
6'8"	19"	2 1/2"	32.9
6'10"	19 1⁄8"	2 9/16"	34.7







#### Glassing

# PU/Polyester

.



WEIGHT	WEIGHT	DECK	воттом	Түре
	Super light / Feather Dancer	4 oz	4 oz	E-glass
+0,3 kg	Super light Strong / Sneaky Strong	4x4 oz	4 oz	Space-Glass/ E-Glass
+0,3 kg	Standard / Old Reliable	4x4 oz	4 OZ	E-Glas
+0,3 kg	Standard Strong / Armor	4+4 oz	4 OZ	Space-Glass/ E-Glass
+0,6 kg	Standard + on top/ Top Layer Titan	4+6 oz	4 oz	E-glass
+0,6 kg	Standard + on Bottom / Steady Eddie	4+4 oz	6 oz	E-glass
+0,7 kg	Strong / Warrior	6+6 oz	4 OZ	E-glass
+1 kg	Super Strong/ Tank	6+6 oz	6 oz	E-glass

### USBlanks



US Blanks manufactures a water blown, Toluene Diisocyanate based polyester polyurethane blank. A combination that provides the best physical properties required by a surfboard, resulting in the strongest blank possible, and yields the best performance qualities. This formulation provides the optimum strength, and ideal flex.

Blanks come in various stringer options and desity alternatives.

Contact Shaper for more info

### **Fin System**



.

Tint in polyester

Tint in polyester on a refers to the addition of color to the polyester resin used in the board's construction. It involves mixing pigments or dyes into the resin to create a desired hue. Tinting is commonly done to add aesthetics and uniqueness to surfboards, allowing surfers to express their personal style. The tint can range from subtle, translucent tones to bold, vibrant shades, enhancing the board's overall appearance. Tinted polyester surfboards often have a glossy finish that showcases the color and had a 3d effect that adds to their visual appeal



Airbrush

Airbrushing on a surfboard involves using an airbrush tool to apply intricate and detailed designs onto the board's surface. It allows for precise control and the ability to create smooth gradients and shading effects. Airbrushing can be used to add elaborate artwork, patterns, or custom graphics to a surfboard, making it a truly unique and personalized piece. The airbrush technique enables



Endless colors, shaped with precision; a collaboration between customer and Shaper.

## **Contact Info**

Founded in 2022 by Jan Helge Dale, Adhdsurfboards swiftly made its mark on the global surf industry. Our boards, proudly made in Norway, reflect the commitment to quality and craftsmanship that surfers around the world appreciate.

In 2023, we expanded our leadership team by welcoming Bård Thuen Høgheim and Dani Eriksen Olsen as co-owners, enhancing our horizons and expertise. Visit our showroom at Vision Boarding Company at Tjelta for an up-close experience with our boards.



ADHDSURFBOARD AS Håtongveien 3, 4250 Kopervik NORWAY

Phone: (+47) 92839369 Email: jan@adhdsurfboards.com

https://www.adhdsurfboards.com/

Instagram QR



@adhdsurfboards































































